MALNOURISHED EMERGENCY DEPARTMENT PATIENTS



2.3+ MILLION emergency department (ED)

patients were identified as malnourished from 2006-2014

Malnourished ED Patients Have



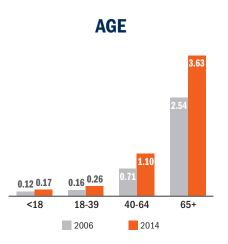
Malnourished ED Patients Pay

\$18,600+ MORE per admission

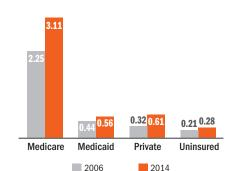
Lanctin DP, Merced-Nieves F, Mallett RM, Arensberg MB, Guenter P, Sulo S, Platts-Mills TF. Prevalence and economic burden of malnutrition diagnosis among patients presenting to United States emergency departments. Acad Emerg Med. 2019 Nov 14. doi: 10.1111/acem.13887.

Incidence of Malnutrition in ED Patients Continues to Increase—No Matter Their Age, Insurance, or Location

Percent of ED Patients

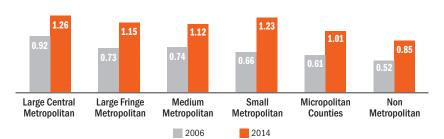


Diagnosis of malnutrition is highest in ED patients age 65 and older. PAYER



Medicare ED patients have the highest diagnosis of malnutrition.

URBAN/RURAL



Malnutrition is slightly higher in the urban areas.

These results highlight the need for assessing the impact of ED-initiated malnutrition screening and treatment interventions on patient outcomes.

UNDERSTAND THE IMPACT OF MALNUTRITION nutritioncare.org/malnutrition

Infographic development supported by:

Abbott

